

The Arizona Loan Baron

Timothy Baron, VP 🛛 Senior Loan Officer 🖻 Loan Baron, V.I.P. Mortgage, Inc.

Timothy Baron NMLS #184671 V.I.P. Mortgage, Inc. does 6390 E Tanque Verde Rd. Suite #200 Tucson, AZ 85715

Office: 520-275-5956 Mobile: 520-275-5956 timothybaron@vipmtginc.com View My Website

The Real Reason Mortgage Rates Are Near 3-Year Lows

It's beginning to look a lot like 2012. That was a scary time for global financial markets, and that fear resulted in a golden age for mortgage rates. Not only was the Fed still actively engaged in 'Operation Twist' (whereby it sold shorter-duration Treasuries and bought longer-duration notes and bonds in an effort to bring long-term interest rates lower), but Europe was in the second stage of its potential credit crisis.

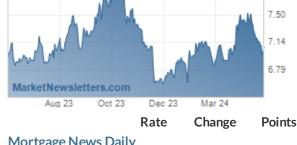
Europe's first major stage of that crisis surrounded Greece, and it caused enough panic to get Europe's benchmark 10yr rate **just under 2 percent** roughly in line with US Treasuries at the time. The second stage was more serious, as investors worried that Spain and Italy would fall like dominoes after Greece's eventual default.

When the Spain/Italy panic was at its climax in July 2012, 10yr EU benchmarks were all the way down to 1.16 percent. This dragged US Treasuries and mortgage rates lower as well, **but mortgages had a hard time keeping up** with sovereign debt during the global flight-to-safety (i.e. investors seeking safe havens to park money while volatility passes).

With the Fed announcing the mortgage-specific QE3 program in September 2012, mortgage rates enjoyed their longest uninterrupted stretch of **near-record-low levels** ever.

Fast Forward to Present Day: It's not as blatantly obvious in the US, but the global economy is still very much in the weeds. As of this week, European rates are back at their all-time lows for the second time since the European credit crisis.

National Average Mortgage Rates 30 Year Fixed Rate Mortgage National Average: 109%



I I I I I I I I I I I I I I I I I I I	Dally		
30 Yr. Fixed	7.09%	+0.07	0.00
15 Yr. Fixed	6.56%	+0.03	0.00
30 Yr. FHA	6.62%	+0.07	0.00
30 Yr. Jumbo	7.35%	+0.04	0.00
5/1 ARM	7.30%	+0.06	0.00
Freddie Mac			
30 Yr. Fixed	7.02%	-0.42	0.00
15 Yr. Fixed	6.28%	-0.48	0.00
Rates as of: 5/17			

Market Data

	Price / Yield	Change
MBS UMBS 6.0	100.40	-0.15
MBS GNMA 6.0	100.78	+0.04
10 YR Treasury	4.4223	+0.0454
30 YR Treasury	4.5610	+0.0549
Pricing as of: 5/17 5:59PM EST		

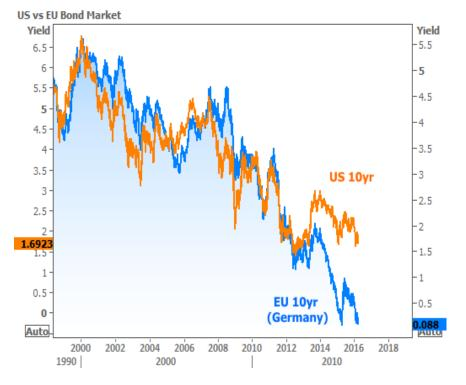
Recent Housing Data

		Value	Change
Mortgage Apps	May 15	198.1	+0.51%
Building Permits	Mar	1.46M	-3.95%
Housing Starts	Mar	1.32M	-13.15%
New Home Sales	Mar	693K	+4.68%
Pending Home Sales	Feb	75.6	+1.75%
Existing Home Sales	Feb	3.97M	-0.75%
Builder Confidence	Mar	51	+6.25%

© 2024 MBS Live, LLC. - This newsletter is a service of MarketNewsletters.com.

The interest rates provided in this newsletter are national averages from independent data sources. Rate/APR terms may differ from those listed above based on the creditworthiness of the borrower. All information provided "as is" for informational purposes only, not intended for trading purposes or financial advice.

7.85



US bond markets have been forced to divide their attention among Europe, volatile oil prices, and a **potentially serious turning point for stocks**. Bonds pick and choose who to listen to depending on who's making the most noise at the time, but when they start singing the same tune, bonds can't help but listen.

That's essentially what this week was all about. The meeting minutes, both from the Fed and the European Central Bank, confirm that policy-makers are quite **concerned about the global economy**—concerned enough to keep rates exceptionally low and to consider other forms of accommodation until economic momentum is successfully off the ground.

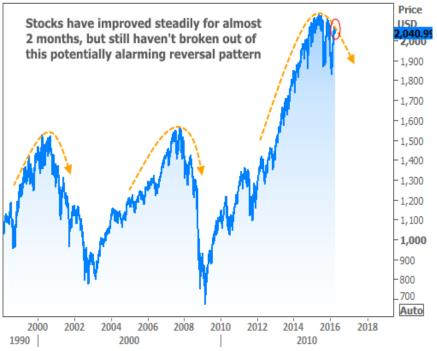
The Fed specifically noted that it's stuck **between a rock and a hard place** in that it doesn't have much room to provide new accommodation in the event of a downturn. Additionally, oil prices can't seem to break back above \$40 and stocks can't seem to break out of the ominous parabolic ceiling seen in the chart below.

© 2024 MBS Live, LLC. - This newsletter is a service of MarketNewsletters.com.

The interest rates provided in this newsletter are national averages from independent data sources. Rate/APR terms may differ from those listed above based on the creditworthiness of the borrower. All information provided "as is" for informational purposes only, not intended for trading purposes or financial advice.

Read or subscribe to my newsletter online at: http://mortgagenewsletter.net/timothybaron

S&P Futures



This is a lot to consider in terms of big-picture market shifts. Bond markets don't really need to know the endgame. They only need to know they will benefit if current trends continue. And **that's exactly why** we find 10yr yields back in the 1.6's and mortgage rates back in line with 3-year lows.

Housing-Specific News

Global economic gloom and doom **isn't crippling the housing market** in the US. In fact, Freddie Mac noted that it sees 2016 as being the best year for housing in a decade.

But at least in terms of **home price gains**, Black Knight reminds us that 2016 will continue to be better for some than others, depending on geography.

Corelogic's home price data for February echoes that conclusion, with **only three states** posting double digit gains.

Subscribe to my newsletter online at: http://mortgagenewsletter.net/timothybaron

Recent Economic Data

Date	Event	Actual	Forecast	Prior
Tuesday, Apr 05				
8:30AM	Feb International trade mm \$ (bl)	-47.06	-46.2	-45.7
10:00AM	Mar ISM N-Mfg PMI	54.5	54.0	53.4
10:00AM	Mar ISM N-Mfg Bus Act	59.8	57.4	57.8
Wednesday, Apr 06				
7:00AM	w/e MBA Purchase Index			228.6
7:00AM	w/e Mortgage Refinance Index			1784.7
Thursday, Apr 07				

Event Importance:



© 2024 MBS Live, LLC. - This newsletter is a service of <u>MarketNewsletters.com</u>.

The interest rates provided in this newsletter are national averages from independent data sources. Rate/APR terms may differ from those listed above based on the creditworthiness of the borrower. All information provided "as is" for informational purposes only, not intended for trading purposes or financial advice.

Read or subscribe to my newsletter online at: <u>http://mortgagenewsletter.net/timothybaron</u>

Date	Event	Actual	Forecast	Prior
8:30AM	w/e Continued jobless claims (ml)			2.173
8:30AM	w/e Initial Jobless Claims (k)			276
Tuesday, A	Tuesday, Apr 12			
8:30AM	Mar Export prices mm (%)	0.0	-0.2	-0.4
8:30AM	Mar Import prices mm (%)	+0.2	1.0	-0.3
Wednesday	y, Apr 13			
8:30AM	Mar Retail sales mm (%)			-0.1
1:00PM	10-yr Note Auction (bl)	20		
Thursday, Apr 14				
8:30AM	Mar Core CPI mm, sa (%)	+0.1	0.2	0.3
1:00PM	30-Yr Bond Auction (bl)	12		
Friday, Apr	15			
8:30AM	Apr NY Fed manufacturing	+9.56	2.21	0.62
Wednesday	y, Apr 05			
2:00PM	FOMC Minutes			

The Arizona Loan Baron

The Arizona Loan Baron is at your service!

I would appreciate the opportunity to share with you my extensive mortgage lending experience. My client focused approach has allowed me to build long lasting relationships and partnerships throughout Arizona. I know this market. I live here and work here. Please allow me the opportunity to be your mortgage lending partner.

The Arizona Loan Baron



© 2024 MBS Live, LLC. - This newsletter is a service of MarketNewsletters.com.

The interest rates provided in this newsletter are national averages from independent data sources. Rate/APR terms may differ from those listed above based on the creditworthiness of the borrower. All information provided "as is" for informational purposes only, not intended for trading purposes or financial advice.

Read or subscribe to my newsletter online at: <u>http://mortgagenewsletter.net/timothybaron</u>