

# Steve Chizmadia

Mortgage Advisor - MLO-244902, Home Loans With Steve

NMLS ID: 1845124- CA BRE: 01524985 - 141 Providence Road Charlotte, NC 28207

Office: (760) 715-9688 Mobile: (760) 715-9688

steve@homeloanswithsteve.com

View My Website

# Rates Played Chicken With The Fed (And Lost)

Mortgage rates hit 5 month lows last week but quickly jumped to the highest levels in more than a month this week. While last week's strong jobs report certainly served as a catalyst, there's more to the story.

Fortunately, the story is fairly simple. It began in October when rates hit decades-long highs and finally began to make progress back toward lower levels. Inflation had been a pivotal component of the surge and inflation reports were starting to moderate in November and December. Simply put, a rate recovery made good sense.

In fact, lower inflation was desperately anticipated by financial markets. Interest rates, especially, had been on the defensive, waiting for a sign that the worst was over. Q4, 2022 arguably provided that sign, but there were serious questions to be answered about what would come next for rates.

The market began answering those questions in January. Mortgage rates and popular benchmarks like the 10yr Treasury yield had fallen an entire percentage point, but then paused to wait for the green light to drop some more.

Rates were right to be hesitant. By falling as much as they had, they were already playing a dangerous game of chicken with the Federal Reserve. The Fed controls and sets the shortest-term interest rates in an effort to control inflation. The Fed Funds Rate doesn't directly dictate mortgage rates, but changes in the Fed's rate outlook definitely impact mortgage rates. Conversely, a big enough drop in mortgage rates can carry implications for inflation (the thing the Fed is trying to fight by raising short-term rates).

Here's where that game of chicken comes in. The market had been betting that the Fed would be forced to cut short-term rates by the end of 2023 even though Fed members had repeatedly said rates wouldn't top out for a few more months at minimum and then remain at the ceiling for a year or two. The market thought the Fed was bluffing or wrong. Either way, those defiant expectations helped mortgage rates hit 5 month lows last week.

Then the jobs report happened (last Friday). It also happened 2 days after the Fed's latest policy announcement. Markets began to panic. What would the Fed have done if it knew the jobs report would be so strong? Panic was amplified by the fact that Fed Chair Powell was scheduled for an informal Q&A the following Tuesday (February 7th) at the Economics Club of D.C. (a

### National Average Mortgage Rates



|                   | Rate  | Change | Points |
|-------------------|-------|--------|--------|
| Mortgage News I   | Daily |        |        |
| 30 Yr. Fixed      | 6.43% | +0.02  | 0.00   |
| 15 Yr. Fixed      | 5.95% | 0.00   | 0.00   |
| 30 Yr. FHA        | 5.82% | +0.02  | 0.00   |
| 30 Yr. Jumbo      | 6.62% | 0.00   | 0.00   |
| 5/1 ARM           | 6.28% | -0.01  | 0.00   |
| Freddie Mac       |       |        |        |
| 30 Yr. Fixed      | 6.35% | -0.51  | 0.00   |
| 15 Yr. Fixed      | 5.51% | -0.65  | 0.00   |
| Rates as of: 8/30 |       |        |        |

#### Market Data

|                | Price / Yield | Change  |
|----------------|---------------|---------|
| MBS UMBS 5.0   | 99.35         | -0.16   |
| MBS GNMA 5.0   | 99.91         | -0.04   |
| 10 YR Treasury | 3.9039        | +0.0424 |
| 30 YR Treasury | 4.1932        | +0.0468 |

Pricing as of: 8/30 5:59PM EST

# **Recent Housing Data**

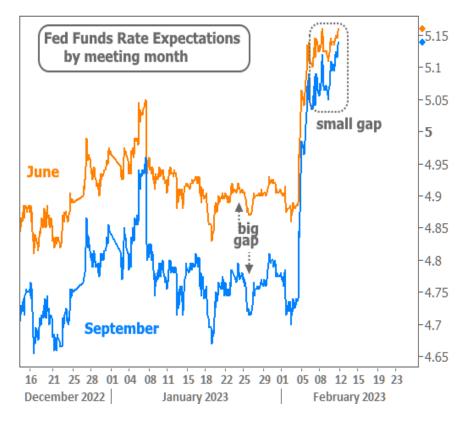
|                     |        | Value | Change  |
|---------------------|--------|-------|---------|
| Mortgage Apps       | Aug 28 | 226.9 | +0.49%  |
| Building Permits    | Mar    | 1.46M | -3.95%  |
| Housing Starts      | Mar    | 1.32M | -13.15% |
| New Home Sales      | Mar    | 693K  | +4.68%  |
| Pending Home Sales  | Feb    | 75.6  | +1.75%  |
| Existing Home Sales | Feb    | 3.97M | -0.75%  |
| Builder Confidence  | Mar    | 51    | +6.25%  |

© 2024 MBS Live, LLC. - This newsletter is a service of MarketNewsletters.com.

The interest rates provided in this newsletter are national averages from independent data sources. Rate/APR terms may differ from those listed above based on the creditworthiness of the borrower. All information provided "as is" for informational purposes only, not intended for trading purposes or financial advice.

venue that would surely generate relevant questions).

Even before Powell took the stage, the market was already rethinking its game of chicken. Whereas Septembers Fed Funds Rate had consistently been expected to be lower than June's, traders were quickly beginning to believe it would be unchanged. The following chart shows those expectations over time, both for the June and September Fed meetings. Note the gap that had existed up until this week.

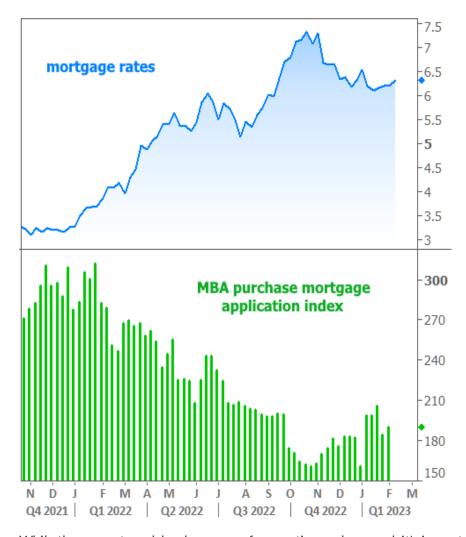


By the time Powell spoke on Tuesday, the market was already admitting defeat. All Powell had to do was say that last week's jobs report is exactly the sort of thing the Fed has in mind when it says inflation may be more persistent than the market thinks and that rates may need to stay higher, longer than the market things.

As the week progressed, additional Fed speakers joined in with similar messages. The net effect has been a quick move off the recent lows for longer-term rates. They're now up to the highest levels in more than a month.



Momentum in mortgage rates has been similar with the average lender up roughly half a percentage point since last Thursday. This has implications for purchase mortgage demand based on the typical correlation seen in the following chart. Specifically, the drop in rates helped bring prospective buyers off the sidelines. It wouldn't be a surprise to see this week's rate spike take a toll on the momentum.

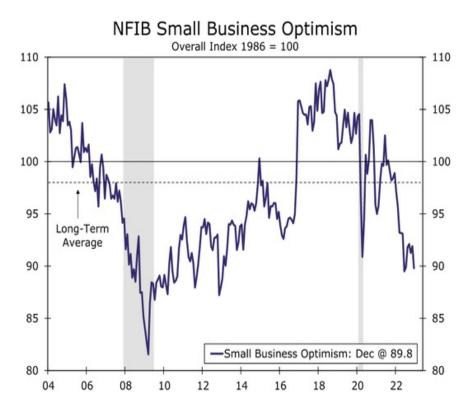


While the current week has been one of correction and reversal, it's important to know that it doesn't carry an implication for the next move. This week was about the market catching up to the Fed's messaging and giving up a bit of the exuberance it may have felt after identifying what we all hope will prove to be a very long-term top in rates last fall.

Even then, this week's move required economic data to serve as a catalyst. Heading into the coming week, we can expect more of the same. Tuesday's Consumer Price Index (CPI) is the only economic report that could be argued to be more important than last week's jobs report. If inflation falls more than expected, rates should be able to recover back into the recent range. But if inflation comes in much hotter than expected, we could be in for another panicked move higher.

How high? It would take more than one CPI report to get mortgage rates back to last year's long-term highs, but if other economic data was similarly strong, it could only take a week or two in the most dire scenarios.

If the jobs report was so strong, should we worry about other data singing a similar tune? Yes and no. We should be sensitive to the possibility that the economic data measured by government agencies will be different than our individual perceptions of the economy. So many of the answers depend on where you look. For instance, consider another report set to come out on Tuesday: Small Business Optimism.



Subscribe to my newsletter online at: http://mortgagenewsletter.net/homeloansbysteve

## **Recent Economic Data**

| Date            | Event                            | Actual | Forecast | Prior |
|-----------------|----------------------------------|--------|----------|-------|
| Tuesday, Feb 07 |                                  |        |          |       |
| 8:30AM          | Dec Trade Gap (bl)               | -67.4  | -68.5    | -61.5 |
| 12:30PM         | Powell at Economic Club          |        |          |       |
| 1:00PM          | 3-Yr Note Auction (bl)           | 40     |          |       |
| 3:00PM          | Dec Consumer credit (bl)         | +11.56 | 25.00    | 27.96 |
| Wednesda        | Wednesday, Feb 08                |        |          |       |
| 7:00AM          | w/e MBA Purchase Index           | 190.0  |          | 184.3 |
| 7:00AM          | w/e MBA Refi Index               | 549.3  |          | 466.6 |
| 10:00AM         | Dec Wholesale inventories mm (%) | 0.1    | 0.1      | 0.1   |
| Thursday, I     | Thursday, Feb 09                 |        |          |       |
| 8:30AM          | w/e Jobless Claims (k)           | 196    | 190      | 183   |
| 8:30AM          | w/e Continued Claims (ml)        | 1.688  | 1.658    | 1.655 |
| Friday, Feb     | 10                               |        |          |       |
| 10:00AM         | Feb 1yr Inflation Outlook (%)    | 4.2    |          | 3.9   |
| 10:00AM         | Feb 5yr Inflation Outlook (%)    | 2.9    |          | 2.9   |
| 10:00AM         | Feb Consumer Sentiment           | 66.4   | 65.0     | 64.9  |
| Tuesday, Feb 14 |                                  |        |          |       |

# **Event Importance:**

No Stars = Insignificant

☆ Low

★ Moderate

Important

mportant

★★ Very Important

© 2024 MBS Live, LLC. - This newsletter is a service of MarketNewsletters.com.

The interest rates provided in this newsletter are national averages from independent data sources. Rate/APR terms may differ from those listed above based on the creditworthiness of the borrower. All information provided "as is" for informational purposes only, not intended for trading purposes or financial advice.

| Date              | Event                           | Actual | Forecast | Prior  |
|-------------------|---------------------------------|--------|----------|--------|
| 8:30AM            | Jan y/y CORE CPI (%)            | 5.6    | 5.5      | 5.7    |
| 8:30AM            | Jan m/m CORE CPI (%)            | 0.4    | 0.4      | 0.3    |
| Wednesda          | y, Feb 15                       |        |          |        |
| 7:00AM            | w/e MBA Purchase Index          | 179.6  |          | 190.0  |
| 7:00AM            | w/e MBA Refi Index              | 480.5  |          | 549.3  |
| 8:30AM            | Jan Retail Sales (%)            | 3.0    | 1.8      | -1.1   |
| 8:30AM            | Feb NY Fed Manufacturing        | -5.80  | -18.00   | -32.90 |
| 9:15AM            | Jan Industrial Production (%)   | 0.0    | 0.5      | -0.7   |
| 10:00AM           | Feb NAHB housing market indx    | 42     | 37       | 35     |
| 10:00AM           | Dec Business Inventories (%)    | 0.3    | 0.3      | 0.4    |
| Thursday, I       | Feb 16                          |        |          |        |
| 8:30AM            | Jan Core Producer Prices YY (%) | 5.4    | 4.9      | 5.5    |
| 8:30AM            | Jan Producer Prices (%)         | 0.7    | 0.4      | -0.5   |
| 8:30AM            | Jan House starts mm: change (%) | -4.5   |          | -1.4   |
| 8:30AM            | Feb Philly Fed Business Index   | -24.3  | -7.4     | -8.9   |
| 8:30AM            | w/e Jobless Claims (k)          | 194    | 200      | 196    |
| Friday, Feb       | 17                              |        |          |        |
| 10:00AM           | Jan Leading index chg mm (%)    | -0.3   | -0.3     | -0.8   |
| Wednesda          | y, Apr 12                       |        |          |        |
| 1:00PM            | 10-yr Note Auction (bl)         | 32     |          |        |
| Thursday, A       | Apr 13                          |        |          |        |
| 1:00PM            | 30-Yr Bond Auction (bl)         | 18     |          |        |
| Wednesday, Apr 19 |                                 |        |          |        |
| 1:00PM            | 20-Yr Bond Auction (bl)         | 12     |          |        |

# Service oriented, responsive, competitive rates and an in depth knowledge of todays mortgage market

After completing my degree in finance at the University of Connecticut, I started in the mortgage business right out of college in 2004. With 15+ years of experience and a primary objective of thoroughly explaining all available loan options to my clients with what is typically the largest investment in their lives, I strive to always make myself available. I constantly educate myself with respect to the mortgage industry and underwriting guidelines for FHA, VA, conventional and jumbo financing. I deliver on the expectations discussed up front and provide the service level my clients deserve from day one. I will remain in touch throughout the process and continue to follow up with you after closing. My goal is to wow you and turn you into clients for life. I want you to be so impressed that throughout and after the process you share my information with your friends, family, neighbors and co-workers who may value from my services.

Steve Chizmadia



 $@\ 2024\,MBS\,Live, LLC.-This\ newsletter\ is\ a\ service\ of\ \underline{MarketNewsletters.com}.$ 

The interest rates provided in this newsletter are national averages from independent data sources. Rate/APR terms may differ from those listed above based on the creditworthiness of the borrower. All information provided "as is" for informational purposes only, not intended for trading purposes or financial advice.

Read or subscribe to my newsletter online at: <a href="http://mortgagenewsletter.net/homeloansbysteve">http://mortgagenewsletter.net/homeloansbysteve</a>